

MESMERIZING SIZE I N S P I R E D B Y N A T U R E









ELEVATING SPACES, DEFINING DESIGN &

BEYOND



To revolutionise interior and exterior design by providing exceptional big slab tiles that combine innovation, quality, and aesthetics, enhancing spaces with elegance and durability.

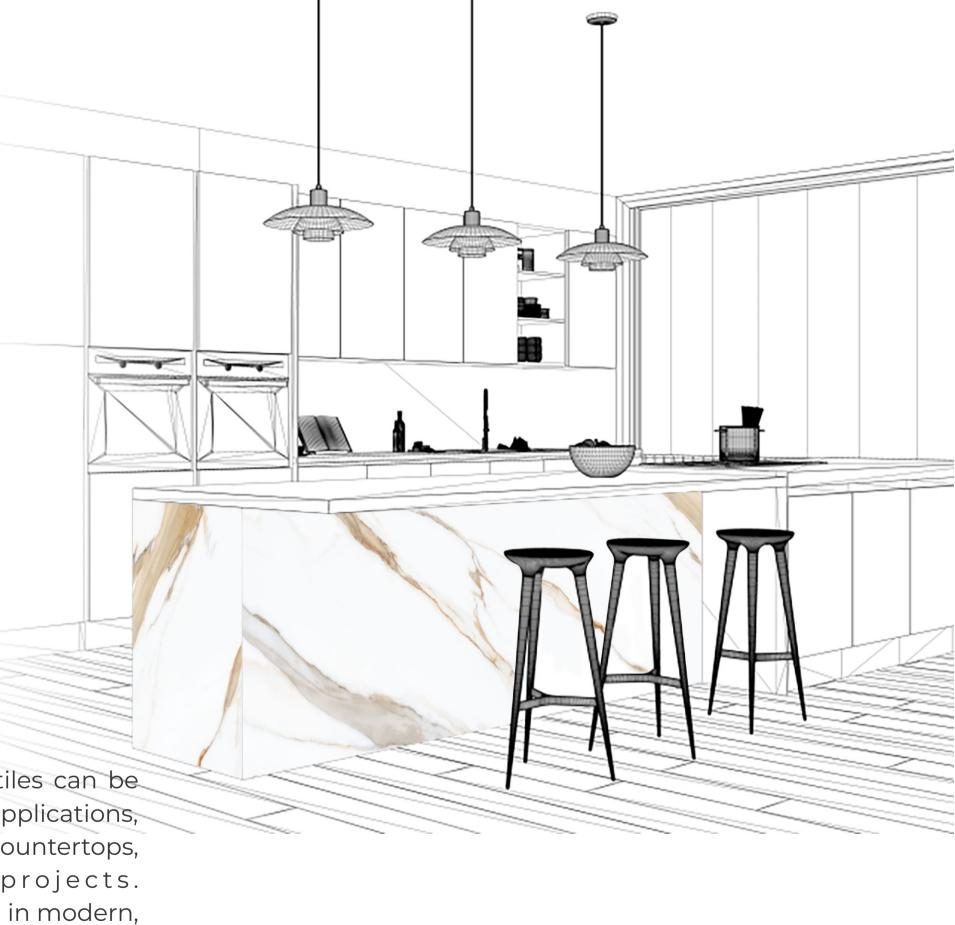
Through continuous innovation, sustainable practices, and unmatched craftsmanship, we aim to shape the future of architectural design and elevate living and commercial spaces worldwide.



POSH, GLOSSY, MATT

790x3000 MM

Due to their substantial size, these slab tiles can be used for various indoor and outdoor applications, including flooring, wall cladding, kitchen countertops, and even large-scale exterior projects. They offer design flexibility and can fit well in modern, contemporary, and minimalist settings.







Epic Surfaces, Infinite Possibilities.

Immerse yourself in the grandeur of nature's canvas with our exquisite large slab tiles. These monumental masterpieces redefine your space, transforming it into a symphony of textures and tones that harmonize with every glance. Each tile is a majestic panorama, an artful fusion of Earth's elements, captured in stone.



Embrace the Majesty of Big Slabs.

Incorporate these large slab tiles into your living spaces, and you are not just embracing design; you are embracing the essence of wonder itself. They are the embodiment of architectural poetry, an ode to opulence, and an invitation to embark on a journey of aesthetic enlightenment. Let your floors become a testament to your appreciation for the artistry that resides both in nature and in the human spirit.





APPLICATION AREA



Kitchen countertop & Islands



Kitchens










A **STRUCTURAL** SELECTION





CLAYARK stands as a leading and inventive enterprise in the sphere of producing oversized, refined porcelain slabs. Their strategy revolves around converting surfaces into artistic canvases. On a worldwide scale, a gap existed between conventional tiles and genuine natural stones. While tiles were confined by their size limitations, stone slabs remained an extravagance for the affluent. CLAYARK has effectively closed that divide by crafting products that skillfully blend elements from both realms.



POSH SURFACE

790X3000 MM























BLACK ANTIQUE

FINISH POSH

SIZE 790X3000 MM

RANDOM 03






















CALACATTA

FINISH POSH

SIZE 790X3000 MM

RANDOM 04





















CALACATTA SUN

FINISH POSH

SIZE 790X3000 MM

RANDOM 03





















GOLDEN SILK WHITE

FINISH POSH

SIZE 790X3000 MM

RANDOM 02



















LILLAC

FINISH POSH

SIZE 790X3000 MM

RANDOM 05





















ONYX BEAM

FINISH POSH

SIZE 790X3000 MM

RANDOM 04





















MARQUINA JET

FINISH POSH

SIZE 790X3000 MM

RANDOM 02





TAURUS BLACK

FINISH POSH

SIZE **790X3000 MM**

RANDOM 04



GLOSSY SURFACE

790X3000 MM























CARRARA ARBESCATO

FINISH GLOSSY

SIZE 790X3000 MM

RANDOM 02





FINISH GLOSSY

SIZE 790X3000 MM

RANDOM 01






































SAGA WHITE

FINISH GLOSSY

SIZE 790X3000 MM

RANDOM 01







FINISH GLOSSY

SIZE **790X3000 MM**

RANDOM on








































PIXEL BIANCO

FINISH GLOSSY

SIZE 790X3000 MM

RANDOM 01





















PIXEL WHITE

FINISH GLOSSY

SIZE **790X3000 MM**

RANDOM 01



MATT SURFACE

790X3000 MM







FINISH MATT

SIZE **790X3000 MM**

RANDOM 01











































SAGA BIANCO

FINISH MATT

SIZE 790X3000 MM

RANDOM 01





















SAGA GREY

FINISH MATT

SIZE **790X3000 MM**

RANDOM 01









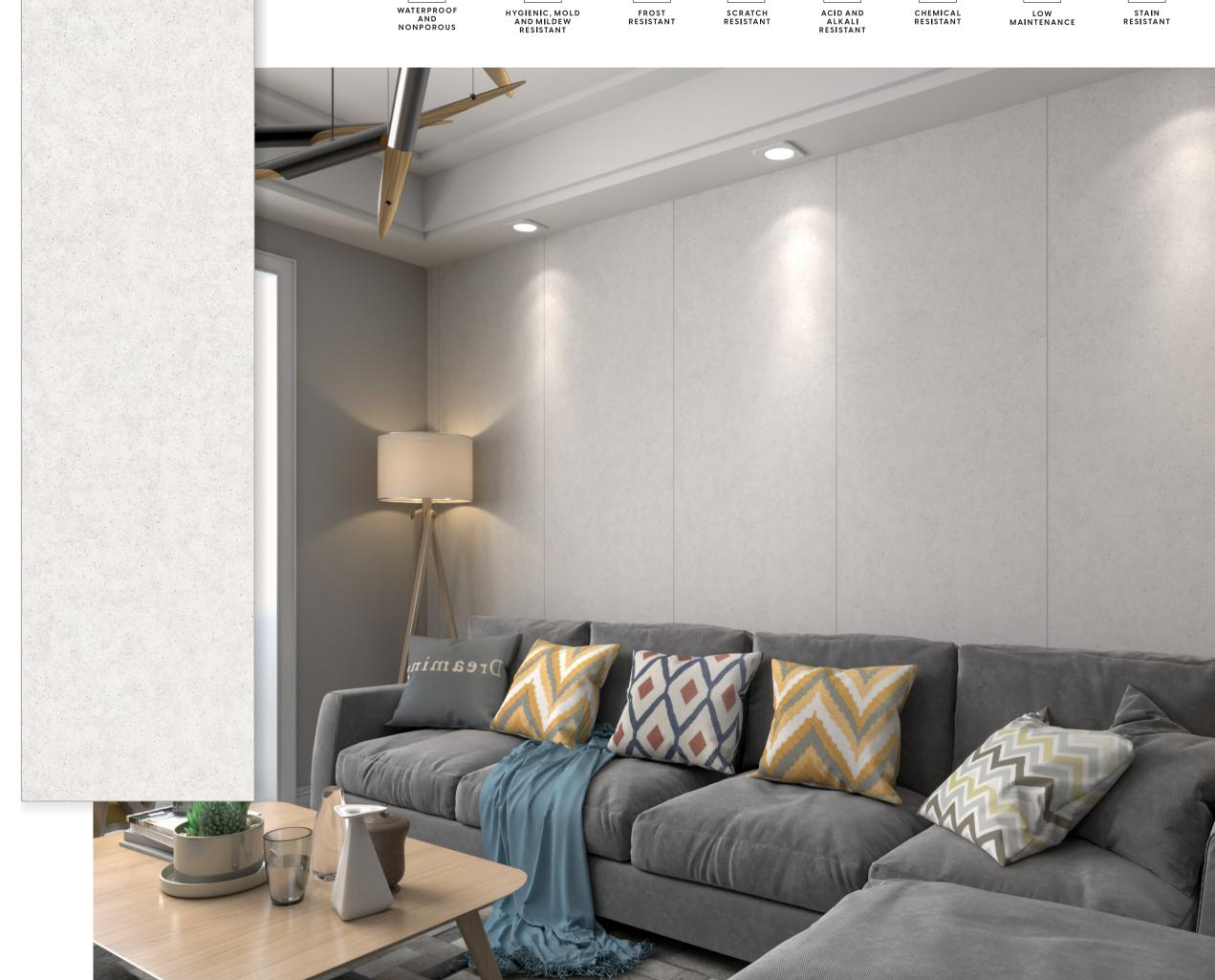












SAGA WHITE

FINISH MATT

SIZE 790X3000 MM

RANDOM 01

PHYSICAL AND CHEMICAL CHARACTERISTCS

	Technical Characteristics	Standard/Test Method	Values LINEA 3mm	Values LINEA 3plus	Values LINEA 5plus	Only on demand	
						Values LINEA 5mm	Values LINEA DOUBLE-LAYER
	Water absorption	ISO 10545-3	≤0,05%	≤0,05%	≤0,05%	≤0,05%	≤ 0,05%
	Bending strength	ISO 14617-2	(Depending on the type of support)	≥ 50MPa			
***	Frost- resistance	ISO 10545-12	KM f25 = 1	KM f25 = 1			
	Chemical Resistance to house hold cleaning products	ISO 10545-13	C4 No visible effect	C4 No visible effect			
	Resistance to cold liquids	EN 12720	5 No visible effect	5 No visible effect			
<u>\$</u>	Deep abrasion resistance	ISO 10545-6	30.0 mm.	30.0 mm.	30.0 mm.	30.0 mm.	30.0 mm.
<u></u>	Scratch resistance	BSEN 15771	5 No visible effect	5 No visible effect			
	Release of lead and cadmium	ISO 10545-15	No emission	No emission	No emission	No emission	No emission
	Light Resistance	UNI EN 15187	5 No visible effect	5 No visible effect			
	Impact Resistance	ISO 10545-5	(Depending on the type of support)	Mean value = 3J			



